GAM Star Continental European Equity Institutional GBP Inc

Marketing Material - Data as of 31.03.2024 NAV per share GBP 33.5433



Investment objective and overview

The investment objective of the Fund is to achieve capital appreciation. The Fund seeks to achieve this objective by investing primarily in equity (e.g. shares) and equity related securities (e.g. warrants) listed on Recognised Markets within the EU and issued by companies with principal offices Europe other than the United Kingdom. The Fund may invest up to 33% of net assets in other assets as set out in the investment policy and in assets listed on or dealt in other Recognised Markets.

Opportunities

The Fund invests in a broadly diversified equity universe and seeks opportunities for returns wherever they exist

The objective is to identify the potential investments that, in the Investment manager's opinion, are attractive and could generate positive

A highly qualified and experienced management team actively manages the Fund on the basis of a fundamental valuation approach

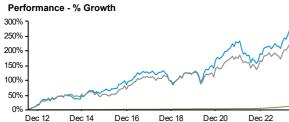
Capital at Risk: all financial investments involve an element of risk. Therefore, the value of the investment and the income from it will vary and the initial investment amount cannot be guaranteed.

Currency Risk - Non Base Currency Share Class: non-base currency share classes may or may not be hedged to the base currency of the Fund. Changes in exchange rates will have an impact on the value of shares in the Fund which are not denominated in the base currency. Where hedging strategies are employed, they may not be fully effective. **Equity:** investments in equities (directly or indirectly via derivatives) may be subject to significant fluctuations in value

List Not Exhaustive: This list of risk factors is not exhaustive. Please refer to the relevant Fund's Prospectus

Fund performance

Performance in %	Cumulative							Annualised		
	YTD	1M	3M	1Y	3Y	5Y	Since launch	3Y	5Y	Since launch
Fund	8.15	4.57	8.15	18.27	30.45	81.82	272.08	9.28	12.69	11.88
Benchmark	6.83	3.67	6.83	12.65	29.04	58.02	224.32	8.89	9.58	10.58
Rolling performance										
Mar - Mar (%)		2019 - 2020		2020 - 2021		2021 - 2022		2022 - 2023	2023 - 2024	
Fund		-5.20		47.02		2.92		7.17	18.27	
Benchmark		-8.28		33.51		5.45		8.62	12.65	





Calendar year performance in %



Deposit Rate

Risk profile



Investments

Fund facts

Fund management company: GAM Fund Management Limited Investment management company: GAM

International Management Limited

Fund managed by: Niall Gallagher, Christopher

Sellers, Chris Legg
Legal structure: PLC (IE) Domicile: Ireland

Benchmark: MSCI Europe ex UK in GBP Net Total

Benchmark 2: Average GBP 1 Month Deposit Rate

IA Sector: Europe Excluding UK Inception date of the fund: 13.08.1998 Inception date of the class: 17.07.2012 Total fund assets: GBP 697.13 m Base currency of the class: GBP Currency hedging: not hedged against base

currency

Min investment of the class: GBP 12,000,000 Dealing day: Daily

Subscriptions (Cut off): Daily (12:00 GMT) Redemptions (Cut off): Daily (12:00 GMT) Investment manager and sponsor fees: 0.75% Please see the current fund prospectus for further details on fees and charges Ongoing charge: 0.98%, 31.12.2023

ISIN: IE00B8F9YY94 Bloomberg: GAMCIBI ID SEDOL: B8F9YY9 Valoren: 19000935 WKN: A1,11D9 Data sources: RIMES

Contact details

GAM Fund Management Limited Dockline. Mayor Street, IFSC, Dublin, Ireland Freephone: 0800 919 927 (UK only) Tel: +353 (0) 1 6093927

Fax: +353 (0) 1 6117941

For updates on this fund see www.gam.com. Access may be subject to certain restrictions.

Key to charts and tables:

Fund: GAM Star Continental European Equity Institutional GBP Inc Benchmark: MSCI Europe ex UK in GBP Net Total Return Benchmark 2: Average GBP 1 Month Deposit Rate Return

Past performance is not an indicator of future performance and current or future trends. The performance values refer to the net asset value and are calculated without the commission and costs incurred on issue, redemption or swapping (e.g. transaction and custody costs of the investor). The fund does not include the security of capital which is characteristic of a deposit with a bank or building society. The indications are based on figures denominated in GBP. If this currency is different from the currency of the country in which the investor is resident, the return may increase or decrease as a result of currency fluctuations. Indices cannot be purchased directly

Before subscribing, please read the prospectus and the KIID which are available at www.gam.com or from your distributor.

Benchmark: Until 01.11.2016 MSCI Europe ex UK Index

The Fund inception date shown is that of GAM Exempt Trust - Mainland Europe.

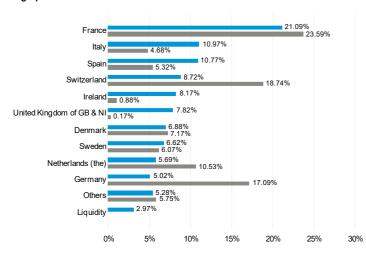


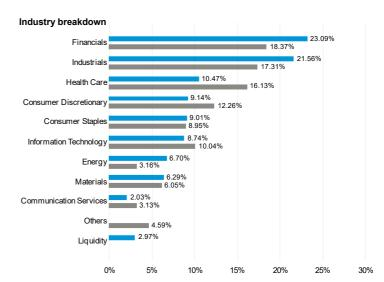
Asset allocation

Top 10 holdings

Name	% of Fund
Novo Nordisk A/S	6.88
LVMH Moet Hennessy Louis Vuitton SE	5.07
UniCredit SpA	4.38
Industria de Diseno Textil SA	4.07
CaixaBank SA	3.94
TotalEnergies SE	3.49
Linde PLC	3.49
Atlas Copco AB	3.46
Prysmian SpA	3.38
Cie de Saint-Gobain SA	3.30
Total	41.46

Geographic breakdown





Key to charts and tables:

Fund: GAM Star Continental European Equity Institutional GBP Inc Benchmark: MSCI Europe ex UK in GBP Net Total Return

Allocations and holdings are subject to change. Geographic breakdown is classified using country of domicile. Past performance is not an indicator of future performance and current or future trends.

Glossary

Ongoing charge: the ongoing charge is a measure of the annual expenses incurred by a fund and is expressed as a percentage. It allows an accurate comparison of the costs of funds from different companies to be made.

companies to be made.

Risk rating: The summary risk indicator is a combination of a market risk measure and credit risk measure. The market risk measure is based on an annualized volatility measure, calculated over the last 5 years of history if available. Where 5 years' performance history is not available the data is supplemented by proxy fund, benchmark data or a simulated historical series as appropriate. This profile is determined using historical data, as such may not be a reliable indication for the future risk profile. The credit risk measure is assessing credit and concentration risk within the portfolio. The indicators are not guaranteed and may shift over time. The lowest category does not mean 'risk free'.

Important legal information

Source: GAM, unless otherwise stated. (Where applicable and, unless otherwise noted, performance is shown net of fees, on a NAV to NAV basis). GAM has not independently verified the information from other sources and GAM gives no assurance, expressed or implied, as to whether such information is accurate, true or complete. This document is not inflended for distribution to or use by persons or entities with nationality of or with their residence, domicial or registered office in a State or Country in which such distribution, publication, publication, and is a considerable of the properties of the descriptions contained in this document lies solely with the intermediary. Nothing contained herein constitutes investment, legal, tax or other advice, nor is it to be solely relied on in making an investment or other decision. This document qualifies as an arketing material. The views expressed herein an investment, legal, tax or other advice, nor is it to be solely relied on in making an investment or other decision. This document qualifies as an arketing material. The views expressed herein an investor may not an arketing material range of an investment and not an invation to invest in any GAM product or strategy. Investments of both yor self that security. Allocations and holdings are subject to change. This document is a mere advertisement and not an invitation to invest in any GAM product or strategy. Investments should only be made after at horough reading of the current prospectus, the collective investment agreement (contractual funds), the articles of association/investment regulations/company agreement (corporate funds), the key investments of association/investment agreement contractual funds), the articles of association/investment agreement (contractual funds) in the strategy of a supplication of a



Exchange AB, Linnégatan 9-11, SE-114 47 Stockholm or on the internet at www.gam.com. UK: As far as UCITS domiciled in Ireland described herein are recognised schemes under section 264 of the Financial Services and Markets Act 2000: Copies of the legal documents can be obtained in English, free of charge, from the Facilities Agent GAM Sterling Management Limited, 8 Finsbury Circus, London EC2M 7GB (authorised and regulated by the FCA) or on the internet at www.gam.com. Investments in the funds are not protected by the Financial Services Compensation Scheme. ITALY: This document shall not be used as advertising material for public distribution or any other kind of public offering of the funds, their sub-funds or share categories. The Prospectus, the Key Investor Information Document - KIID, the annual, the semi-annual reports as well as the subscription form and the Italian distribution partners'list of each subfund are not included in the above mentioned restriction. The English version of the prospectus and the Italian distribution partners'list of each subfund are not included in the above mentioned restriction. The English version of the prospectus and the Italian distribution partners'list of each subfund are not included in the above mentioned restriction. The English version of the prospectus and the Italian distribution partners'list of each subfund are not included in the above mentioned restriction. The English version of the prospectus and the Italian distribution partners'list of each subfund are not included in the above mentioned restriction. The English version of the prospectus and the Italian distribution partners'list of each subfund are not included in the above mentioned restriction. The English version of the prospectus and the Italian distribution of the funds mentioned here in accordance with the applicable laws in the relevant jurisdiction. HONG KONG: In Hong Kong, this material is restricted to professional investors (as defined in the Securities and Investors on jurisdiction. HONG KONG: